


AIRSTREAM® International


### About International

Design-centric and filled with serene comfort, the International Travel Trailer is ready for grand adventures and relaxing retreats alike. Every inch of the International is designed with balance and comfort in mind – from the calming energy of the earthy wood tones and the cool blues in the fabrics, to the clean, modern lines and natural seashore textures throughout. And with an expansive galley where you can exercise creative culinary expression, a rear hatch option that brings the outdoors in, and premium appliances and fixtures, International is the perfect recreational vehicle for escaping the day-to-day.

- Available in **five floor plans** from 23 feet to 30 feet.
- Ultraleather® seating is comfortable, durable, and easy to clean.
- Dinettes and sofas convert easily into **expansive**, additional sleeping areas.
- **Handcrafted cabinetry** is built in-house with high-quality materials that stand the test of time.







# Coastal Cove with Aqua Ultraleather®

We love the aqua blue color in the seating, and how it balances with the warm wood tones of the surfaces and the dark wood pattern in the flooring." **TISHA AND ROB** INTERNATIONAL 27FB Owners



Luxury vinyl flooring in wood herringbone pattern anchors the expansive interior, with marine hues that play out in the lounge and seating Ultraleather®.















03

2025 TRAVEL TRAILERS () INTERNATIONAL


## Coastal Cove with Seashell Ultraleather®

It's so inviting – I just love coming back after a walk on the beach or a sunset hike, curling up with a blanket, and enjoying the evening." MATT INTERNATIONAL 28RB Owner



The warm, sandy shade of Seashell Ultraleather® provides a serene color tone in the seating.
















04

## Floor Plan Options

Queen or twin beds are optional on all floor plans

We upgraded from a smaller single-axle trailer, but even at 23 feet it's a joy to tow and it's easy to navigate into most campsites."

TAYLOR AND MARTI International 23FB Owners

Our biggest reason for purchasing the 25FB was the rear hatch option – it's a game-changer. We can't imagine not having it open while we eat or read."

WILLIAM AND RUBY International 25FB Owners



23FB
Base Weight: 5,100
Exterior Length: 23 ft. 11 in.



25FB

Base Weight: 5,700

Exterior Length: 26 ft. 2 in.



27FB

Base Weight: 6,000

Exterior Length: 28 ft. 2 in.



28RB

Base Weight: 5,900

Exterior Length: 28 ft. 2 in.



30RB
Base Weight: 6,600
Exterior Length: 31 ft. 2 in.

## Compare Floor Plans

Five floor plans offer a variety of layouts that cater to individual travel styles. Solo travelers, couples, and families can find plenty of space to spread out, relax, and indulge in the serene magic of International's comfortable vibe. From the compact and efficient 23FB to the expansive 30RB, International is a versatile retreat that lets you sink into ultimate comfort and relaxation.

Floor Plan Option	Exterior Width	Exterior Length	Sleeps	Hitch Weight	Base Weight (lbs.)	GVWR (lbs.)	Net Carrying Capacity (lbs.)	Fresh Water Tank (gal.)	Gray Water Tank (gal.)	Waste Water Tank (gal.)	Refrigerator (12v Electric)	Bed Configurations (in.)
International 23FB	8'	23 ft. 11 in.	4	500	5,100	6,000	900	37	37	17	6.8 cu. ft.	Queen (60" x 75") Twin* (34" x 80")
International 25FB	8' 5.5"	26 ft. 2 in.	6	860	5,700	7,300	1,600	39	39	39	8 cu. ft.	Queen (60" x 75") Twin* (34" x 80") OPT Bunk (31" x 86")
International 27FB	8' 5.5"	28 ft. 2 in.	6	850	6,000	7,600	1,600	39	39	39	8 cu. ft.	Queen (60" x 75") Twin* (34" x 80") OPT Bunk (31" x 86")
International 28RB	8' 5.5"	28 ft. 2 in.	6	860	5,900	7,600	1,700	39	37	35	8 cu. ft.	Queen (60" x 75") Twin* (34" x 80")
International 30RB	8' 5.5"	31 ft. 2 in.	6	900	6,600	8,800	2,200	53	36	36	9.7 cu. ft.	Queen (60" x 75") Twin* (34" x 80")



### Exterior Features

An ocean-inspired zen garden on wheels, the International maintains all the timeless iconic style you expect in an Airstream travel trailer, with a design-centric interior that sets it apart. Today's International is a serene retreat with premium components throughout. A residential-style Moen® faucet with pull-out hose, solid surface countertops, brushed nickel cabinet hardware, and beautiful overhead storage compartments let you relax in style – and focus on making the most of your trip.

**Explore more features the International has to offer** 






Create a shady spot and expand your living space



Wrangle cables, cords, hoses, and camping essentials



Easily navigate into campsites



Cool the cabin for ultimate comfort on the road



Stainless steel rock guards and tinted window protectors deflect it easy to head off-grid road debris



Optional roof-mounted solar panels make

2025 TRAVEL TRAILERS (1) INTERNATIONAL 07

# Specifications

	23FB	25FB	27FB	28RB	30RB
Exterior Length	23 ft. 11 in.	26 ft. 2 in.	28 ft. 2 in.	28 ft. 2 in.	31 ft. 2 in.
Exterior Width	8 ft.	8 ft. 5.5 in.	8 ft. 5.5 in.	8 ft. 5.5 in.	8 ft. 5.5 in.
Interior Width	7 ft. 7 in.	8 ft. 1 in.	8 ft. 1 in.	8 ft. 1 in.	8 ft. 1 in.
Exterior Height with A/C	9 ft. 6.5 in.	9 ft. 7 in.	9 ft. 7 in.	9 ft. 7 in.	9 ft. 7 in.
Interior Height with A/C	6 ft. 6.5 in.	6 ft. 7 in.	6 ft. 7 in.	6 ft. 7 in.	6 ft. 7 in.
Hitch Weight with LP & Batteries (lbs.)	500	860	850	860	900
Unit Base Weight with LP & Batteries (lbs.)	5,100	5,700	6,000	5,900	6,600
Maximum Trailer Capacity GVWR (lbs.)	6,000	7,300	7,600	7,600	8,800
Net Carrying Capacity (lbs.)	900	1,600	1,600	1,700	2,200
Fresh Water Tank (gal.)	37	39	39	39	53
Gray Water Tank (gal.)	37	39	39	37	36
Waste Water Tank (gal.)	17	39	39	35	36
Inverter; 12V-110V	2000W	2000W	2000W	2000W	2000W
30 AMP Service Single Ducted A/C with Heat Pump (BTU)	13,500	15,000	15,000	15,000	15,000
50 AMP Service Dual Ducted A/C with Heat Pump (BTU)	_	OPT 13,500	OPT 13,500	OPT 13,500	STD 13,500
Ducted Furnace (BTU)	18,000	30,000	30,000	30,000	30,000
Solar Charging System with Interior Monitor	OPT 300W	OPT 300W	OPT 300W	OPT 300W	OPT 300W
Heated Lithium Batteries with Remote Monitoring (only available w/ solar options)	OPT 200Ah	OPT 200Ah	OPT 200Ah	OPT 200Ah	OPT 200Ah
Refrigerator w/ Freezer (12V Electric)	6.8 cu. ft.	8 cu. ft.	8 cu. ft.	8 cu. ft.	9.7 cu. ft.
LP Gas Stove and Oven (Burners)	3	3	3	3	3
Convection Microwave (*Replaces LP Oven)	OPT*	OPT*	OPT*	OPT*	OPT*
Microwave (*N/A with Convection Option Selected)	_	_	_	_	STD*
Interior Windows & Skylights	12	17	18	21	23
Bedroom Configurations (*Replaces Queen)	Queen 60" x 75" Twin* 34" x 80"	Queen 60" x 75" Twin* 34" x 80" OPT Bunk 31" x 86"	Queen 60" x 75" Twin* 34" x 80" OPT Bunk 31" x 86"	Queen 60" x 75" Twin* 34" x 80"	Queen 60" x 75" Twin* 34" x 80"
Convertible Dinette, Lounge and Bed	39" x 76"	40" x 96"	40" x 96"	39" x 76"	39" x 76"
Sleeping Capacity	Up to 4	Up to 6	Up to 6	Up to 6	Up to 6



## Exterior Features

Semi-Monocoque Aluminum Superstructure	ST
Fluorocarbon Treated UV Protected Aluminum Exterior	ST
Temperature Reducing One-Piece White Aluminum Roof	ST
Thermal Barrier Protection Between Interior and Exterior	ST
Seamless Composite Flooring	ST
Handcrafted Welded Extruded Aluminum Window Frames	ST
Tempered Tinted Windows with Double Cam Latching System	ST
Powered ZipDee® Patio Awning with Sunbrella® Fabric	ST
ZipDee® Rear & Roadside Window Awning w/ Sunbrella® Fabric	ST
LED Dimmable Patio Awning Light	ST
Polished Bumper with Storage	ST
LP (2 – 30 lb. Steel Tanks) with auto 2-stage regulator	ST
Aluminum Removable LP Cover	ST
Multi-Stage Converter with Auto Detect Features	ST
Exterior LP Gas Low Pressure Grill Connection	ST
Solar Front Window Protection	ST
Stainless Steel Front Stone Guard Protection	ST
Exterior Shower with Hot & Cold Water	ST
Lockable Fresh Water Tank Inlet	ST
City Water Inlet with Water Pressure Regulator	ST
Waste Tank Flush Inlet	ST
Hand Painted Chassis	ST
Torsion Axle with Shock Absorbers	ST
Powered Hitch Jack with Light	ST
4 Powered Heavy Duty Stabilizer Jacks	ST
Goodyear® Endurance® ST225/75R15 Tires, Balanced	ST
Stylized Aluminum Wheels	ST
Nev-R-Lube® Sealed Bearings	ST
Nev-R-Adjust® Brakes	ST
Spare Tire - Full Size	ST
Solar Pre-wire (Rooftop & Front Access Points)	ST
300w Solar Package with Interior Monitor	OP
Lithium Batteries (2) 100Ah (only available with solar options)	OP

SmartPlug® 30 Amp Shore Power Inlet w/ Cord (50 Amp w/ Dual AC)	STD
SmartPlug® TV & Internet Inlets (Coax and Ethernet)	STD
Rear View Monitoring System	STD
Dedicated Waste Hose Storage	STD
Custom Aluminum Handcrafted 26 in. Wide Entry Door w/ Window	STD
Aluminum Entry Door Handle	STD
Unique Front Door Key with Heavy Duty Deadbolt	STD
Cast Aluminum Door Hinges	STD
Airstream Custom Aluminum Entry Step	STD
Aluminum Rear Hatch with Screen (25FB and 27FB only)	OPT
LED Entrance Light	STD
LED Tank Service Light	STD
LED Storage Compartment Light	STD
Cast Aluminum LED Tail Lights	STD
License Plate Bracket with LED Light	STD
Enclosed Aluminum Insulated Heated Underbelly	STD
Internally Routed A/C Condensation Drain Line to Wheel Well	STD

## Interior Features

Complete Aluminum Interior Walls and Ceiling	STD
Quietstream™ A/C with Heat Pump & Electronic Thermostat	STD
Exhaust Fan with Thermostat & Automatic Rain Sensor	STD
Probeless Tank Monitoring System	STD
Premium Environmental Friendly Insulation	STD
Handcrafted Aluminum Screen Door with Guards	STD
Panoramic Front Windows with Blackout Shades	STD
Handcrafted Marine-Grade Lite-Ply Laminated Cabinetry	STD
Seamless Vinyl Flooring	STD
LED Interior Lighting with Dimmer	STD
Overhead Storage with Sliding Doors and LED Lighting	STD
Tankless On Demand LP Water Heater	STD
Inverter; 2000W 12V-110V	STD
Coat & Key Hooks	STD
Airstream Connected Pre-wire	STD
Bring Your Own Device HDMI Connectivity	STD
12v USB-A and USB-C Ports	STD

### Galley, Dinette, and Lounge Features

STD
STD
STD*
STD
STD

#### Bedroom Features

Choice of Either Queen or Twin Beds	STD
Front Cross Bunk Bed; Ladder only available w/ Twin (25FB 27FB only)	OPT
Pillow Top Memory Foam Mattress	STD
Quilted Bedspread	STD
Decorative Throw Pillows	STD
Sleeping Pillows	STD
Reading LED Lights	STD
Under Bed Storage	STD
Overhead Storage with Sliding Doors and LED Lighting	STD
Wardrobe with Hanging Bar	STD
24" 12V DC Smart TV with Bluetooth®	STD
Blackout Curtain(s)	STD

#### Bathroom Features

Removable Hand Held Shower Head with Shut Off	STD
Porcelain Toilet	STD
_avy Sink	STD
Roof Vent/Fan	STD
Towel Bar/Ring	STD
Retractable Clothes Line in Shower	STD
Moen® Faucet	STD

#### Additional Features

Airstream Logo Entrance Mat	STD
Fire Extinguisher	STD
Emergency Manual Crank for Powered Hitch Jack	STD
LP, Smoke & Carbon Monoxide Detectors	STD
Built In Winterization Kit	STD
TRA Certified Green: Emerald Status Highest Rating)	STD
3 Year Airstream Limited Warranty (Transferable)	STD
3 Year 24/7 Coach-Net® Roadside Assistance	STD
1 Year Airstream Club Explorer Membership	STD

09

\* N/A in 23FB

2025 TRAVEL TRAILERS (1) INTERNATIONAL

### More Information

From the panoramic windows at the front and rear to the effervescent colors and patterns throughout, International's interior is airy and filled with light. Open the windows and let the breeze flow through, enjoy the landscape as you cook a meal, or watch the sunrise from the comfort of your bed. And with options like the rear hatch that blurs the line between inside and out, International gets you closer than ever to the soothing, restorative power of nature.

- International's kitchen is as beautiful as it is functional.
   Cook a delicious meal on the three-burner gas cooktop,
   quickly reheat leftovers in the microwave, and store
   pantry items in convenient drawers and overhead storage
   compartments.
- The optional rear hatch is the perfect portal for easy gear loading and unloading. Bring along bikes, kayaks, and everything else your travel requires.






### How It's Made

Informed by more than 90 years of quality craftsmanship and expert design, Airstream travel trailers are hand-made in Jackson Center, Ohio. Only the best materials are used - from seamless, waterproof composite flooring, to the hardware and finishes we use to build our cabinetry, to the rivets and aluminum that form the shell. In building our world-famous travel trailers, we rarely do things the easy way. That's why an Airstream travel trailer can last a lifetime - or more - and be passed down from generation to generation for years of enjoyment.


#### Schedule a factory tour.


#### Find your local dealer.













### **AIRSTREAM®**

1001 West Pike Street, P.O. Box 629 Jackson Center, OH 45334 USA 937-596-6111



















Product information, specifications, and photography in this brochure were as accurate as possible at time of printing. Photographs may contain some features that are optional on your vehicle.

Since we continually strive to improve our products, actual products may differ. Prices and specifications are subject to change without notice. All capacities are approximate and dimensions are nominal. Some features or options may be different or unavailable in other countries.

WARNING – The recreational vehicle weight must remain within the manufacturer's specified chassis weight limit. Do not overload the recreational vehicle through the addition of water, options, cargo or otherwise. Your safety depends on not overloading the trailer, axles, and tires.

AIRSTREAM®, the Airstream travel trailer trade dress, and all related model names, slogans, logos, trade dress, and trademarks are owned or used under license by Airstream, Inc. All other trademarks are owned by their respective owners.