INTERSTATE 24



AIRSTREAM

All-New Luxury & Safety Features

50+ Best-in-Class Features Come Standard

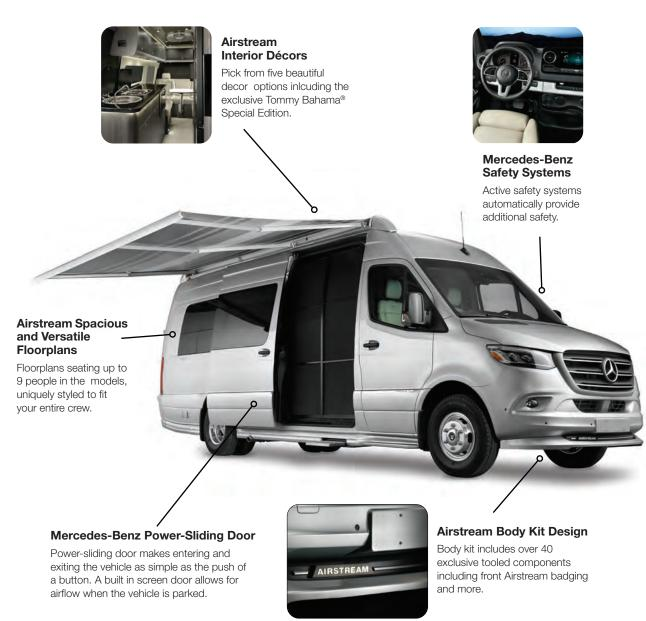
Welcome to the all-new Airstream Interstate 24 with dozens of new features and enhancements including the redesigned Mercedes-Benz Sprinter Next Generation chassis.

When it comes to design, safety, quality, technology and performance, Airstream and Mercedes-Benz lead the way.

Spacious Sleeping Quarters

The sofa in the rear of the models transitions to spacious sleeping quarters. Thoughtfully designed storage cubbies with USB charging ports and the super comfortable Ultraleather combine for a perfectly designed area to rest and relax.



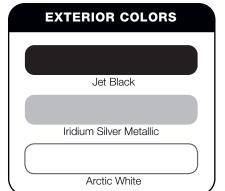









2022 Interstate 24 Décors









2022 Interstate 24 Tommy Bahama® Special Edition Décor





Relax in Style.

Enjoy the exclusive Tommy
Bahama features and décor
package only built into the
Tommy Bahama Special
Edition coaches.





2022 Interstate 24GT Floor Plans



Interstate 24GT



Sleeping Quarters

Interstate 24GT

Seats: 7

Sleeps: 2

Maximum Comfort

The Interstate 24GT was designed with comfort in mind. Whether enjoying a weekend away or an extended trip with a loved one, the 24GT boasts comfort in abundance.

From the extra-large galley to the spacious sleeping quarters, the 24GT is the perfect B-class RV for your upcoming adventures.





Sleeping Quarters

Entertain in Style

The Interstate 24GL was arranged and constructed to entertain in style and luxury. Whether you are heading to an event or to the beach house, the 24GL is equipped to keep everyone comfortable on the journey.

In the Interstate 24GL, the fun doesn't have to wait to begin until you arrive at your destination, the fun begins the moment you step inside.



Interstate 24GL 4x2

Seats 9



Interstate 24GL 4x4

Seats 7

Interstate 24GL

Sleeps: 2

2022 Interstate 24GT Specifications

Chassis	Mercedes-Benz® Sprinter 3500
Engine	Mercedes-Benz® 3.0L V6 Turbo Diesel
Emissions	BlueTEC SCR Technology, 50 State - EPA/CARB Standards
Horsepower	188 HP / 325 lbs torque
Transmission	7 Speed Automatic
Axle Ratio	3.92
Wheelbase	170"
MPG*	16-18 Estimated Highway
Chassis Safety System	Mercedes-Benz® Adaptive ESP® (Electronic Stability Program)
GVWR/GCWR	11,030 lbs/15,250 lbs
UBW	9,323 lbs 2WD (see vehicle sticker for: 4WD, Leveling Jacks & Tommy Bahama)
OCCC	1,708 lbs 2WD (see vehicle sticker for: 4WD, Leveling Jacks & Tommy Bahama)
Tow Package	Mercedes-Benz® Hitch, 7 Pin Trailer Plug, Brake Control Pre-wired
Tow Capacity**	Up to 5,000 lbs
Trailer Safety System	Mercedes-Benz® Trailer Stability Assist System
Overall Length	24 ft. 6 in.
Overall Height	9 ft. 7 in. 2WD/9 ft. 9 in. 4WD (inc A/C & Antenna)
Overall Width	6 ft. 7.5 in.
Interior Height/Width	6 ft. 2.25 in. / 5 ft. 10 in.
Tank Capacities	23 gals (Fresh), 24 gals (Grey), 11 gals (Black)
LPG	14.6 gals (61.9 lbs) 80% fill
Diesel Fuel	24.5 gals
Air Conditioner	13,500 BTU
Furnace	16,000 BTU
Water Heater	60,000 BUT On-Demand Continous Flow

Heated Tanks	Fresh and Grey Tanks (12 volt)
Refrigerator & Freezer	5.0 cu. ft. Fridge/1.6 cu. ft. Drawer Freezer (12 volt)
Microwave	1.2 cu. ft. Drawer Microwave
Cooktop	2 Burner with Integrated Cover
Safety Components	LP Gas Detector, Smoke and CO ₂ Alarm, Fire Extinguisher and First Aid Kit
Plumbing System	Macerator Pump System
TV Antenna	Omnidirectional In-motion VHF/UHF
TV Cable	Cable TV Outlets/Hook-ups
TV Satellite	Pre-wired for Satellite Dish
Connected 5G Antenna Pre-wired for Connected Service	
Electrical System	Touch Screen/Touch Pad Electronic Controls with Energy Management
Converter/Inverter	50 amp Multi-stage Charger, 1,000 Watt Pure Sine Inverter
Generator	2.5 kW (LPG) with Auto Start and Ultra Quiet Resonator
Batteries (Coach)	2 - 100 Ah Deep Cycle Lithium Batteries (LiFePO4)
Shore Power	30 amp/110 Volt Service
Solar Power	400 Watt Solar Panels (300 Watts House, 100 Watts Chassis
Support	24/7 365 Roadside Assistance
Warranty***	3 Years/36,000 Miles Airstream
(Chassis specs may vary,	3 Years/36,000 Miles Mercedes-Benz®
contact your Airstream Dealer)	5 Years/100.000 Miles Mercedes-Benz® Engine

^{*} Actual mileage may vary due to load, driving style, and overall conditions.

SAFETY	
Multiple Safety Air Bags	STD
Active Brake Assist	STD
Active Lane Keeping Assist	STD
Active Blind Spot Assist	STD
Active Cruise Control Assist	STD
Active Driver Attention Assist	STD
Active Rear Cross Traffic Assist	STD
E-Call Assist	STD
Traffic Sign Assist	STD
Front & Rear Parktronic Parking Assist	STD
Wet Wiper System	STD
Rear Camera Assist	

COCKPIT	
Power Adjustable Heated Driver/Passenger Seats	STD
Tilt & Telescopic Leather Steering Wheel	STD
Advanced Multifunctional Steering Wheel	STD
Push Button Keyless Start	STD
Steering Wheel Paddle Shifters	
Entry Door Lighting	
In-Dash Wireless Cell Phone Charging	STD
Overhead Map Lights	STD
In-Dash Maintenance Monitoring System	

MBUX Infotainment System (Mercedes-Benz User	
Experience) touch screen, pinch, zoom, voice	
recognition, Apple Carplay®, Android® capability	
Rear & Side View Camera Monitor	
Cockpit Carpet Floor Mats	
Privacy Shades	

EXTERIOR	
Full Body Kit	STD
3M® Protective Film Rear Bumper	STD
Hidden Hitch Cover Rear Bumper	STD
Fog Lamps	STD
Alcoa® DuraBright Aluminum Wheels	STD
High Performance Headlights	STD
Power Heated Mirrors	STD
Power Armless Awning w/Auto Retract	STD
Power Entry Step (sliding side door)	STD
LED Lighting - patio, service box locations,	OTD
adjustable awning, under carriage	STD
Locking Service Boxes	STD
Exterior Shower with Hot & Cold Water	STD
LP Accessory Hook-up (Grill)	STD
Power Rear Screen	STD
110 V Outlet	STD
Air Ride Suspension	STD

4-Wheel Drive	OPT
Hydraulic Leveling Jacks	OPT
Side Screen Door	STD
Power Sliding Door	

MAIN CABIN	
Signature Aluminum Ceiling & Trim	STD
Matte Finish Laminate Cabinetry	STD
Flush-Mount & Solid Shut Cabinets	STD
Ultraleather™ Seating	STD
Vinyl w/Urethane Covering on Walls & Windows	STD
Power Window Shades	STD
Built-in Work Station	STD
Riveted Aluminum Porthole Door	STD
Pantry with Built-in Drawers and Shelves	STD
Marine Woven Synthetic Flooring	STD
Adjustable LED Lighting	STD
Modular Solid Surface Table (1)	STD
LED Widescreen HDTVs (2)	STD
Power Rear Sofa Converts to Lay Flat Bed	STD
Power Ottomans	STD
USB Charging Ports	STD
Fantastic Fan with Rain Sensor	
Rear Cabin Carpet Kit (Black)	

BATHROOM (WET BATH)	
Toilet	STD
Shower	STD
Sink with Articulated Mirror	STD
Riveted Aluminum Porthole Door	STD
Retractable Clothes Line	STD
Towel Rack	STD

GALLEY	
Dupont Corian® Countertop with Backsplash	STD
Waste Basket & Paper Towel Holder (built-in)	STD
Sink with Integrated Cover	STD
Cooktop with Integrated Cover	STD
Under Counter Lighting	STD

*Information and Specifications are based on the 2021 model year and are subject to change without notice. For additional information, consult your Authorized Airstream Dealer.

^{**} Typical tow capacity will range from 4,200-5,000 lbs dependant upon build spec and intended vehicle loading with people, cargo, and fluids.

^{***} New Vehicle Limited Warranty. Individual components may vary. See Owners Manual for specific warranty coverage and information.

2022 Interstate 24GL Specifications

Chassis	Mercedes-Benz® Sprinter 3500
Engine	Mercedes-Benz® 3.0L V6 Turbo Diesel
Emissions	BlueTEC SCR Technology, 50 State - EPA/CARB Standards
Horsepower	188 HP / 325 lbs torque
Transmission	7 Speed Automatic
Axle Ratio	3.92
Wheelbase	170"
MPG*	16-18 Estimated Highway
Chassis Safety System	Mercedes-Benz® Adaptive ESP® (Electronic Stability Program)
GWR/GCWR	11,030 lbs/15,250 lbs
UBW	9,341 lbs 2WD (see vehicle sticker for: 4WD, Leveling Jacks & Tommy Bahama)
OCCC	1,689 lbs 2WD (see vehicle sticker for: 4WD, Leveling Jacks & Tommy Bahama)
Tow Package	Mercedes-Benz® Hitch, 7 Pin Trailer Plug, Brake Control Pre-wired
Tow Capacity**	Up to 5,000 lbs
Trailer Safety System	Mercedes-Benz® Trailer Stability Assist System
Overall Length	24 ft. 6 in.
Overall Height	9 ft. 7 in. 2WD/9 ft. 9 in. 4WD (inc A/C & Antenna)
Overall Width	6 ft. 7.5 in.
Interior Height/Width	6 ft. 2.25 in. / 5 ft. 10 in.
Tank Capacities	23 gals (Fresh), 24 gals (Grey), 11 gals (Black)
LPG	14.6 gals (61.8 lbs) 80% fill
Diesel Fuel	24.5 gals
Air Conditioner	13,500 BTU
Furnace	16,000 BTU

Water Heater	60,000 BUT On-Demand Continous Flow
Heated Tanks	Fresh and Grey Tanks (12 volt)
Refrigerator & Freezer	3.1 cu. ft. (12 volt)
Microwave	1.2 cu. ft. Drawer Microwave
Cooktop	2 Burner with Integrated Cover
Safety Components	LP Gas Detector, Smoke and CO ₂ Alarm, Fire Extinguisher and First Aid Kit
Plumbing System	Macerator Pump System
TV Antenna	Omnidirectional In-motion VHF/UHF
TV Cable	Cable TV Outlets/Hook-ups
TV Satellite	Pre-wired for Satellite Dish
Connected 5G Antenna	Pre-wired for Connected Service
Electrical System	Touch Screen/Touch Pad Electronic Controls with Energy Management
Converter/Inverter	50 amp Multi-stage Charger, 1,000 Watt Pure Sine Inverter
Generator	2.5 kW (LPG) with Auto Start and Ultra Quiet Resonator
Batteries (Coach)	2 - 100 Ah Deep Cycle Lithium Batteries (LiFePO4)
Shore Power	30 amp/110 Volt Service
Solar Power	400 Watt Solar Panel (300 Watt House, 100 Watt Chassis
Support	24/7 365 Roadside Assistance
Warranty***	3 Years/36,000 Miles Airstream
(Chassis specs may vary,	3 Years/36,000 Miles Mercedes-Benz®
contact your Airstream Dealer)	5 Years/100,000 Miles Mercedes-Benz® Engine

^{*} Actual mileage may vary due to load, driving style, and overall conditions.

SAFETY	
Multiple Safety Air Bags	STD
Active Brake Assist	STD
Active Lane Keeping Assist	STD
Active Blind Spot Assist	STD
Active Cruise Control Assist	STD
Active Driver Attention Assist	STD
Active Rear Cross Traffic Assist	STD
E-Call Assist	STD
Traffic Sign Assist	STD
Front & Rear Parktronic Parking Assist	STD
Wet Wiper System	STD
Rear Camera Assist	STD

СОСКРІТ	
Power Adjustable Heated Driver/Passenger Seats	STD
Tilt & Telescopic Leather Steering Wheel	STD
Advanced Multifunctional Steering Wheel	STD
Push Button Keyless Start	STD
Steering Wheel Paddle Shifters	STD
Entry Door Lighting	STD
In-Dash Wireless Cell Phone Charging	STD
Overhead Map Lights	STD
In-Dash Maintenance Monitoring System	STD

MBUX Infotainment System (Mercedes-Benz User	
Experience) touch screen, pinch, zoom, voice	STD
recognition, Apple Carplay®, Android® capability	
Rear & Side View Camera Monitor	STD
Cockpit Carpet Floor Mats	STD
Privacy Shades	STD

EXTERIOR	
Full Body Kit	STD
3M® Protective Film Rear Bumper	STD
Hidden Hitch Cover Rear Bumper	STD
Fog Lamps	STD
Alcoa® DuraBright Aluminum Wheels	STD
High Performance Headlights	STD
Power Heated Mirrors	STD
Power Armless Awning w/Auto Retract	STD
Power Entry Step (sliding side door)	STD
LED Lighting - patio, service box locations, adjustable awning, under carriage	STD
Locking Service Boxes	STD
Exterior Shower with Hot & Cold Water	STD
LP Accessory Hook-up (Grill)	STD
Power Rear Screen	STD

110 V Outlet	STD
Air Ride Suspension	STD
4-Wheel Drive	OPT
Hydraulic Leveling Jacks	OPT
Side Screen Door	STD
Power Sliding Door	STD

MAIN CABIN	
Signature Aluminum Ceiling & Trim	STD
Matte Finish Laminate Cabinetry	STD
Flush-Mount & Solid Shut Cabinets	STD
Ultraleather™ Seating	STD
Vinyl w/Urethane Covering on Walls & Windows	STD
Power Window Shades	STD
Riveted Aluminum Porthole Door	STD
Pantry with Built-in Drawers and Shelves	STD
Marine Woven Synthetic Flooring	STD
Adjustable LED Lighting	STD
Modular Solid Surface Table (1)	STD
LED Widescreen HDTVs (2)	STD
Power Rear Sofa Converts to Lay Flat Bed	STD
Power Ottomans	STD
USB Charging Ports	STD
Fantastic Fan with Rain Sensor	STD
Rear Cabin Carpet Kit (Black)	STD

BATHROOM (WET BATH)	
Toilet	STD
One-Piece Shower	STD
Sink with Articulated Mirror	STD
Riveted Aluminum Porthole Door	STD
Retractable Clothes Line	STD
Towel Rack	STD

GALLEY	
Dupont Corian® Countertop with Backsplash	STD
Sink with Integrated Cover	STD
Cooktop with Integrated Cover	STD
Under Counter Lighting	STD

*Information and Specifications are based on the 2022 model year and are subject to change without notice. For additional information, consult your Authorized Airstream Dealer.

^{**} Typical tow capacity will range from 4,200-5,000 lbs dependant upon build spec and intended vehicle loading with people, cargo, and fluids.

^{***} New Vehicle Limited Warranty. Individual components may vary. See Owners Manual for specific warranty coverage and information.

Airstream® + Mercedes-Benz®

Roll with the Best.®





419 West Pike Street P.O. Box 629 Jackson Center, OH 45334 USA

937-596-6111 www.airstream.com



Our Exclusive Partner

Airstream is an exclusive partner of the Mercedes-Benz® Club of America and every purchase of a new Airstream Interstate Touring Coach comes with a free one-year MBCA membership.

Product information, specifications, and photography in this brochure were as accurate as possible at time of printing. Photographs may contain some features that are optional on your vehicle.

Since we continually strive to improve our products, actual products may differ. Prices and specifications are subject to change without notice. All capacities are approximate and dimensions are nominal. Some features or options may be different or unavailable in other countries.

Warning – The recreational vehicle weight must remain within the manufacturer's specified chassis weight limit. Do not overload the recreational vehicle through the addition of water, options, cargo or otherwise.

TOMMY BAHAMA is a registered trademark of Tommy Bahama Group, Inc. Used with permission.

AIRSTREAM and all related model names, slogans, logos, and trademarks used herein are owned or are used under license by Airstream, Inc. MERCEDES BENZ® and related logos and trademarks are owned by Daimler AG and are used with permission. All other third party trademarks are owned by their respective owners.

All content and images © Airstream 2022 MKT-000024 D 6/21